

STUDIO

UNIT SIZE (FROM - TO)	SQM	SQFT
INTERNALAREA	33	352
EXTERNALAREA	4 - 15.3	42 - 165
TOTALAREA	37 - 48	394 - 517

LEVELS	SERIES
1	1, 2, 3, 14, 16, 17
2 to 10	3, 4, 16, 18, 20
11	2, 14, 16, 18, 19



Floor plan numbers, square footage, and floor plans are approximate. Final dimensions, square footage and floor plans may vary or may be mirrored. Balcony area varies depending on location of unit on the floor.

1 BEDROOM SUITE

UNITSIZE	SQM	SQFT
INTERNALAREA	53	565
EXTERNALAREA	6	68
TOTALAREA	59	633

LEVELS	SERIES
1	4, 6, 8, 10, 12
2 to 10	6, 8, 10, 12, 14
11	4, 6, 8, 10, 12

Floor plan numbers, square footage, and floor plans are approximate. Final dimensions, square footage and floor plans may vary or may be mirrored. Balcony area varies depending on location of unit on the floor.



1 BEDROOM PREMIUM

UNIT SIZE (FROM - TO)	SQM	SQFT
INTERNALAREA	66	707 - 710
EXTERNALAREA	6 -22	65 - 237
TOTALAREA	72 - 88	772 - 947

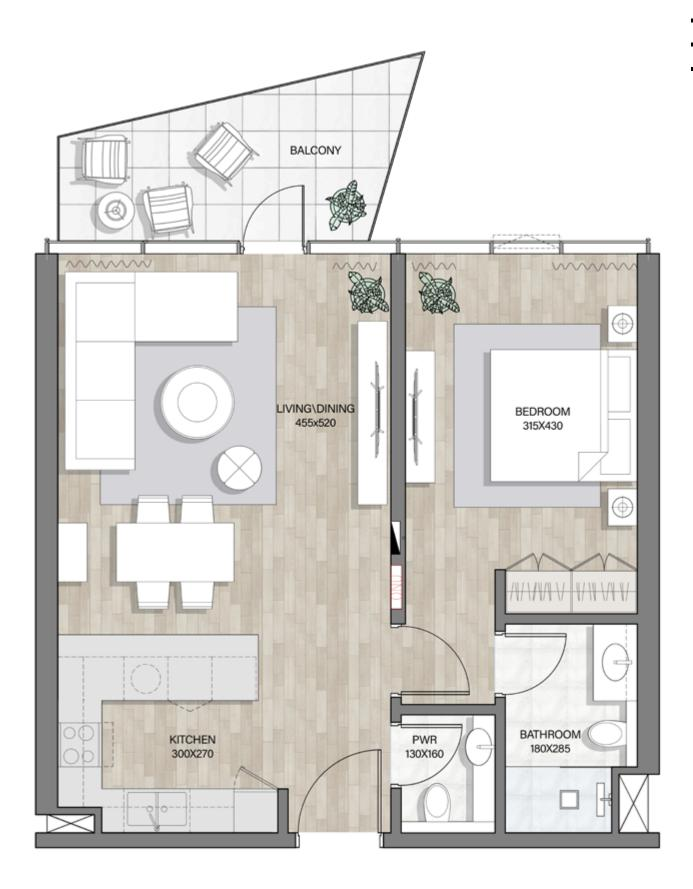
LEVELS	SERIES	
1	5, 7, 9, 11, 13, 15, 18	
2 to 10	2, 5, 7, 9, 11, 13, 15, 21	
11	3, 5, 7, 9, 11, 13, 15	





UNIT SIZE (FROM - TO)	SQM	SQFT
INTERNALAREA	66	707
EXTERNALAREA	9 - 28	98 - 300
TOTALAREA	806 - 1008	75 - 94

LEVELS	SERIES
Ground Level	1 - 5
Upper Ground Level	1 - 5



Floor plan numbers, square footage, and floor plans are approximate. Final dimensions, square footage and floor plans may vary or may be mirrored. Balcony area varies depending on location of unit on the floor.

2 BEDROOM

UNIT SIZE (FROM - TO)	SQM	SQFT
INTERNALAREA	99	1060 - 1068
EXTERNALAREA	7 - 10	79 - 107
TOTALAREA	97 - 109	1138 - 1173
LEVELS	SERIES	
2 to 10	1, 17, 19	
11	17	

Floor plan numbers, square footage, and floor plans are approximate. Final dimensions, square footage and floor plans may vary or may be mirrored. Balcony area varies depending on location of unit on the floor.





UNIT SIZE (FROM - TO)	SQM	SQFT
INTERNALAREA	113	1216
EXTERNALAREA	38	409
TOTALAREA	151	1625

LEVELS	SERIES
11	1, 20



Floor plan numbers, square footage, and floor plans are approximate. Final dimensions, square footage and floor plans may vary or may be mirrored. Balcony area varies depending on location of unit on the floor.

BALCONY



GROUND





Floor plan numbers, square footage, and floor plans are approximate. Final dimensions, square footage and floor plans may vary or may be mirrored. Balcony area varies depending on location of unit on the floor.

UPPER GROUND



1 BEDROOM CHALET LOBBY RETAIL

LEVEL1

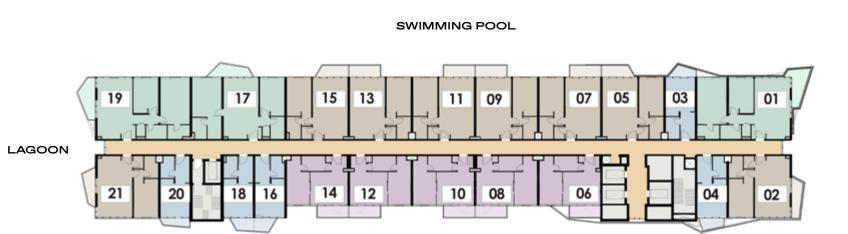




1 BEDROOM PREMIUM

1 BEDROOM SUITE AMENITIES

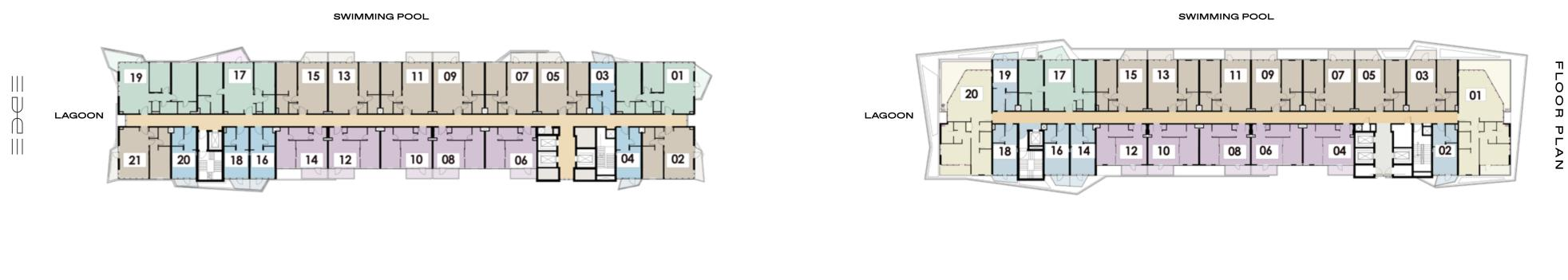
Floor plan numbers, square footage, and floor plans are approximate. Final dimensions, square footage and floor plans may vary or may be mirrored. Balcony area varies depending on location of unit on the floor.



STUDIO

1 BEDROOM PREMIUM

1 BEDROOM SUITE 2 BEDROOM



STUDIO 1 BEDROOM PREMIUM

1 BEDROOM SUITE 2 BEDROOM

Floor plan numbers, square footage, and floor plans are approximate. Final dimensions, square footage and floor plans may vary or may be mirrored. Balcony area varies depending on location of unit on the floor.

LEVEL 11



STUDIO

1 BEDROOM PREMIUM

1 BEDROOM SUITE

2 BEDROOM

2 BEDROOM PENTHOUSE

Floor plan numbers, square footage, and floor plans are approximate. Final dimensions, square footage and floor plans may vary or may be mirrored. Balcony area varies depending on location of unit on the floor.

П